β -Fluoroamphetamines via the Stereoselective Synthesis of Benzylic Fluorides

Alexander J. Cresswell,[†] Stephen G. Davies,^{*,†} James A. Lee,[†] Paul M. Roberts,[†] Angela J. Russell,[†] James E. Thomson,[†] and Melloney J. Tyte[‡]

Department of Chemistry, Chemistry Research Laboratory, University of Oxford, Mansfield Road, Oxford OX1 3TA, U.K., and Syngenta, Jealott's Hill International Research Centre, Bracknell, Berkshire RG42 6EY, U.K.

steve.davies@chem.ox.ac.uk

Received April 15, 2010

LETTERS 2010 Vol. 12, No. 13 2936–2939

ORGANIC

ABSTRACT

>99:1 di

>15 examples

A range of substituted aryl epoxides undergo efficient ring-opening hydrofluorination upon treatment with 0.33 equiv of BF₃·OEt₂ in CH₂Cl₂ at -20 °C to give the corresponding *syn*-fluorohydrins, consistent with a mechanism involving a stereoselective S_N1-type epoxide ring-opening process. The benzylic fluoride products of these reactions are valuable templates for further elaboration, as demonstrated by the preparation of a range of aryl-substituted β -fluoroamphetamines.

The incorporation of fluorine into organic molecules frequently has a dramatic impact on their physical, chemical, and biological properties,¹ and compounds bearing fluorine at stereogenic centers are of mounting interest in medicinal chemistry.² The benzylic fluoride motif is an effective isosteric replacement for benzylic C–H or C–OH groups in many pharmaceutical and agrochemical candidates,³ and chiral benzylic fluorides have found application in the synthesis of fluorinated ferroelectric liquid crystals.⁴ However, a shortage of reliable, generally

applicable methods for the stereoselective synthesis of this class of compounds has meant that this motif remains underutilized in drug discovery.⁵ Nucleophilic fluorination strategies toward benzylic fluorides typically suffer from partial or total racemization/epimerization due to the intermediacy of benzylic carbocations.⁵ A few isolated examples of the stereoselective ring-opening hydrofluorination of aryl epoxides using BF₃·OEt₂ have been reported,⁶ although the generality of this process has yet to be explored. Considering the significant practical and economic benefits (i.e., low cost, high fluorine content and ease of handling in standard glassware) we investigated the utility of BF₃·OEt₂ as a nucleophilic fluorine source and report herein our results within this area.

β-fluoroamphetamines

>99:1 dr

[†] University of Oxford.

[‡] Syngenta.

⁽¹⁾ Kirk, K. L. Org. Process. Res. Dev. 2008, 12, 305. Muller, K.; Faeh, C.; Diederich, F. Science 2007, 317, 1881. Kirsch, P. Modern Fluoroorganic Chemistry; Wiley-VCH: Weinheim, 2004. Mikami, K.; Itoh, Y.; Yamamaka, Y. M. Chem. Rev. 2004, 104, 1. Smart, B. E. J. Fluorine Chem. 2001, 109, 3.

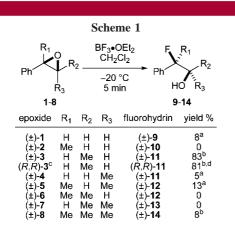
⁽²⁾ Purser, S.; Moore, P. R.; Swallow, S.; Gouverneur, V. Chem. Soc. *Rev.* **2008**, *37*, 320. Ma, J.-A.; Cahard, D. Chem. *Rev.* **2008**, *108*, PR1. Gouverneur, V.; Bobbio, C. Org. Biomol. Chem. **2006**, *4*, 2065.

⁽³⁾ For a recent example, see: Bio, M. M.; Waters, M.; Javadi, G.; Song, Z. J.; Zhang, F.; Thomas, D. *Synthesis* **2008**, 891.

⁽⁴⁾ Purrington, S. T.; Woodard, D. L.; Cale, N. C. J. Fluorine Chem. 1990, 48, 345.

⁽⁵⁾ Grée, D.; Grée, R. *Tetrahedron Lett.* **2007**, *48*, 5435. Murthy, A. S. K.; Tardivel, R.; Grée, R. *Product Subclass 6: Benzylic Fluorides In Science of Synthesis*; Percy, J., Eds.; Thieme: Stuttgart, 2006; Vol. 34, p 295.

^{(6) (}a) House, H. O. J. Am. Chem. Soc. **1956**, 78, 2298. (b) Berti, G.; Macchia, B.; Macchia, F.; Monti, L. J. Chem. Soc. C **1971**, 3371. (c) Islas-González, G.; Puigjaner, C.; Vidal-Ferran, A.; Moyano, A.; Riera, A.; Pericàs, M. A. Tetrahedron Lett. **2004**, 45, 6337.



 a Calculated from $^{19}{\rm F}$ NMR spectroscopic analysis with fluorobenzene standard. b Isolated yield of a single diastereoisomer (>99:1 dr). c ~90% ee. d 92% ee.

Under optimized conditions, treatment of racemic (*E*)- β methylstyrene oxide **3** with 0.33 equiv of BF₃•OEt₂ in CH₂Cl₂ at -20 °C for 5 min gave fluorohydrin **11** as the major product in >99:1 dr, which was isolated in 83% yield and >99:1 dr, consistent with the transfer of all three fluorine atoms of BF₃•OEt₂ (Scheme 1).⁷ The relative *syn*-configuration within **11** was unambiguously established by singlecrystal X-ray analysis of the *p*-nitrobenzoate derivative **15** (Figure 1). In the enantiopure series, ring-opening hydro-

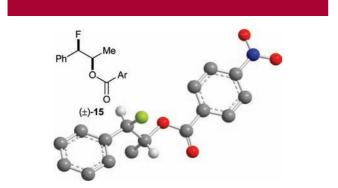


Figure 1. Chem3D representation of the single-crystal X-ray structure of (\pm) -15 (some H atoms omitted for clarity). Ar = p-C₆H₄NO₂.

fluorination of (R,R)-3 (~90% ee)⁸ gave fluorohydrin (R,R)-11 in 81% yield, >99:1 dr and 92% ee⁹ (Scheme 1). Treatment of (Z)- β -methylstyrene oxide 4 with BF₃·OEt₂ under the same conditions gave a mixture of products containing 5%¹⁰ of *syn*-fluorohydrin 11 and phenylpropan-2-one as the major component. Similar reaction with epoxides 1, 2, and 5–8 also gave rise to complex mixtures of products with only very low levels of fluorine incorporation $(\leq 13\%)^{10}$ being observed (Scheme 1).

The formation of syn-fluorohydrin 11 from trans-epoxide 3 is consistent with a mechanism involving co-ordination of BF₃ to the oxirane oxygen and subsequent rupture of the C-O bond to generate benzylic carbocation 16 in conformation 16A; transfer of fluorine and workup gives synfluorohydrin 11. In the case of *cis*-epoxide 4, the carbocation is generated in conformation 16B, which suffers from destabilizing nonbonded interactions between the phenyl and methyl groups. A C-C bond rotation to relieve this strain may place the $C(\beta)$ -H bond coplanar to the empty p-orbital (e.g., in conformation 16C); a subsequent [1,2]-H-atom shift results in the formation of phenylpropan-2-one, the observed major product (Figure 2). This simplistic mechanistic rationale is also able to successfully account for the low levels of fluorine incorporation observed for the range of epoxides 1, 2, and 5-8, as in none of these cases is there a significant steric bias for the benzylic carbocation to be sufficiently longlived in its initial conformation for efficient fluorine transfer to occur before side reactions can intervene.

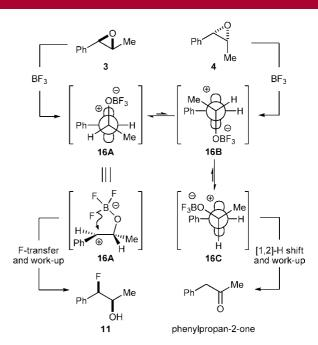


Figure 2. Postulated mechanism for ring-opening hydrofluorination with BF₃•OEt₂.

The functional group tolerance of this reaction was next probed. Treatment of epoxides 17-19 and 21-24 with BF₃·OEt₂ gave the corresponding *syn*-fluorohydrins 27-29 and 31-34 as the major products in >99:1 dr, which were isolated in good yields. Competing isomerization processes

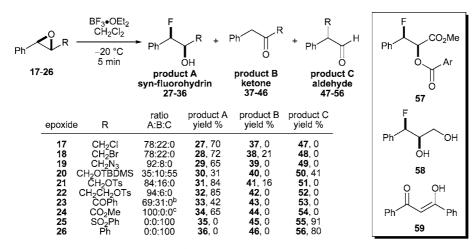
⁽⁷⁾ BF_3 ·OEt₂ has previously been demonstrated to transfer all three fluorine atoms during the ring-opening hydrofluorination of aryl epoxides, necessitating the use of only 0.33 equiv of this reagent; see ref 6c.

⁽⁸⁾ A sample of (R,R)-3 was prepared by Shi epoxidation of *trans-\beta*-methylstyrene; see: Wang, Z. X.; Shu, L.; Frohn, M.; Tu, Y.; Shi, Y. *Org. Synth.* **2003**, 80, 9. This procedure has been reported to give (R,R)-3 in 89–92% ee.

⁽⁹⁾ The enantiomeric excess of (*R*,*R*)-**11** was determined by conversion to the corresponding Mosher's ester; see: Dale, J. A.; Dull, D. L.; Mosher, H. S. *J. Org. Chem.* **1969**, *34*, 2543.

⁽¹⁰⁾ The percentage of fluorine incorporation into the reaction products was determined by ¹⁹F NMR spectroscopic analysis with a fluorobenzene standard.

Scheme 2^{*a*}



^{*a*} All Compounds Are Single Diastereoisomers (>99:1 dr). ^{*b*} A 69:31 mixture of **33** and **59** was produced. ^{*c*} Reaction required 30 min to proceed to conversion. Ar = p-C₆H₄NO₂.

to give carbonyl compounds were observed in most cases; in fact, migration of the R substituent to give aldehydes **50**, **55**, and **56** represented the major (and in the latter two cases exclusive) product upon reaction of epoxides **20**, **25**, and **26**, which bear R groups of high migratory aptitude (Scheme 2). The relative *syn*-configurations within fluorohydrins **27–34** were assigned by analogy to that unambiguously established for **11**. In support of these assignments, the relative *syn*-configuration within **34** was unambiguously determined by single-crystal X-ray analysis of the *p*nitrobenzoate derivative **57** (Figure 3), and the relative *syn*-

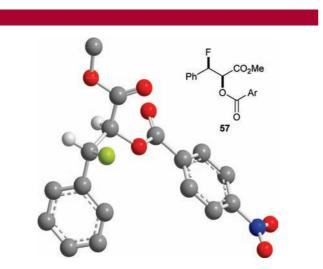


Figure 3. Chem3D representation of the single-crystal X-ray structure of 57 (some H atoms omitted for clarity). Ar = $p-C_6H_4NO_2$.

configurations within **30**, **31** and **34** were correlated via the common diol **58**. The ring-opening hydrofluorination of some *O*-protected 3-phenyl glycidols (including **21**) with BF_3 ·OEt₂ has previously been reported by Pericàs et al., with *anti*-configurations being assigned to the fluorohydrin products

2938

on the basis of the reaction proceeding via an S_N 2-type epoxide opening.^{6c} In light of our results, however, the stereochemistry of these fluorohydrin products has been reassigned by Pericàs et al. as *syn*.¹¹

The effect of the electronic nature of the aryl group was investigated by application of the optimized reaction conditions to a range of (E)- β -methylstyrene oxides 60-70 (\geq 90:10 dr) bearing aryl substituents with Hammett σ^+ substituent constants ranging from -0.78 to +0.61.¹² Ringopening hydrofluorination of **63** and **64** (X = p-F, *m*-OMe) gave the corresponding fluorohydrin products 74 and 75 (>99:1 dr). The more electron-deficient species 65-69 (X = p-Cl, p-Br, m-F, m-Cl, m-Br) required a reaction time of 10 min for complete consumption of starting materials to give fluorohydrins 76-80 (>99:1 dr). Fluorohydrins 74-80 were isolated in good yields after chromatography. However, reaction of the electron-rich species 60-62 (X = p-OMe, p-Me, p-Ph) resulted in mixtures of products, including the corresponding arylpropan-2-one as a major component. Reaction of 70 (X = p-CF₃) proceeded with incomplete conversion to give a mixture of products including fluorohydrin 81, although this was not isolated in pure form. The relative configurations within fluorohydrins 74-80 were assigned as syn by analogy to that unambiguously proven for 11; in all cases, the C(1)H-C(2)H coupling constant was 6.8 Hz, which is supportive of the assigned syn-stereochemistry.¹³ Assuming that these reactions proceed via the intermediacy of a benzylic carbocation, these results suggest that a compromise in carbocation stability versus reactivity

⁽¹¹⁾ See the correction to: Rodríguez-Escrich, S.; Popa, D.; Jimeno, C.; Vidal-Ferran, A.; Pericàs, M. A. *Org. Lett.* **2005**, *7*, 3829; *Org. Lett.* **2010**, *12*, DOI: 10.1021/ol1008735.

⁽¹²⁾ Brown, H. C.; Okamoto, Y. J. Am. Chem. Soc. **1958**, 80, 4979. (13) This is consistent with the value of 7.1 Hz observed for synfluorohydrin **11** versus 4.8 Hz for the corresponding anti-diastereoisomer. A correlation between relative stereochemistry and vicinal ¹H NMR ³J coupling constant for a range of β -fluoro- β -phenylamines has previously been reported; see: Hamman, S.; Benaïssa, T.; Béguin, C. G. Magn. Reson. Chem. **1988**, 26, 621.

may be necessary for successful incorporation of fluorine, meaning that the rate of both cation formation and cation trapping by fluorine must outpace competing side reactions (Scheme 3).

Scheme 3 $X \rightarrow O$ Me $\xrightarrow{BF_3 \circ OEt_2 \atop CH_2Cl_2}$ $X \rightarrow OH$ 60-70 $X \rightarrow OH$ $F \rightarrow OH$ T1-81						
epoxide	dr	х	σ ⁺ (X)	time	fluorohydrin	yield % ^a
60 61 62 63 64 65 66 67 68 69 70	>99:1 90:10 98:2 94:6 93:7 94:6 94:6 95:5 92:8 91:9 94:6	p-OMe p-Me p-Ph p-F m-OMe p-Cl p-Br m-F m-Cl m-Br p-CF ₃	$\begin{array}{c} -0.78\\ -0.31\\ -0.18\\ -0.07\\ +0.05\\ +0.11\\ +0.15\\ +0.35\\ +0.40\\ +0.41\\ +0.61\end{array}$	5 min 5 min 5 min 5 min 10 min 10 min 10 min 10 min 10 min	71 72 73 74 75 76 77 78 79 80 81	0 0 76 81 76 78 67 64 67 0

The utility of these fluorinated building blocks was demonstrated by the synthesis of a range of aryl-substituted β -fluoroamphetamines,¹⁴ a motif that has been utilized in SAR studies toward agrochemical fungicides¹⁵ and nitric oxide synthase inhibitors.¹⁶ ¹⁸F-Labeled β -fluoroamphetamines have also been studied as potential radiotracers for in vivo diagnostic imaging.¹⁷ Sequential treatment of *syn*-fluorohydrins (±)-**11**, (*R*,*R*)-**11**, and **75**–**80** with mesyl chloride and sodium azide gave the corresponding *anti-* β -fluoroazides (±)-**82**, (1*R*,2*S*)-**82**,¹⁸ and **83**–**88**, with subse-

(14) Benaïssa, T.; Hamman, S.; Béguin, C. G. J. Fluorine Chem. 1988, 38, 163. Hamman, S.; Béguin, C. G. J. Fluorine Chem. 1987, 37, 191.
Alvernhe, G. M.; Ennakoua, C. M.; Lacombe, S. M.; Laurent, A. J. J. Org. Chem. 1981, 46, 4938. Wade, T. N. J. Org. Chem. 1980, 45, 5328.

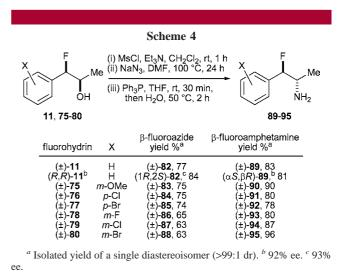
(15) Stierli, D.; Taylor, J. J.; Walter, H.; Worthington, P. A.; Rajan, R. WO Patent 2007141009 A1, 2007.

(16) Rehwinkel, H.; Hoelscher, P.; Jaroch, S.; Suelzle, D.; Hillmann, M.; Burton, G. A.; McDonald, F. M. DE Patent 10162114 A1, 2003. Rehwinkel, H.; Hoelscher, P.; Jaroch, S.; Suelzle, D.; Hillmann, M.; Burton, G. A.; McDonald, F. M. WO Patent 2001081323 A1, 2001.

(17) Lehmann, L.; Thiele, A.; Heinrich, T.; Brumby, T.; Halldin, C.; Gulyas, B.; Nag, S. WO Patent 2009052970 A2, 2009. Van Dort, M. E.; Jung, Y.-W.; Sherman, P. S.; Kilbourn, M. R.; Wieland, D. M. J. Med. Chem. **1995**, *38*, 810.

(18) The enantiomeric excesses of (1R,2S)-82 and $(\alpha S,\beta R)$ -89 were determined by chiral GC analyses, for which the authors would like to thank Carole J. R. Bataille.

quent Staudinger reduction providing *anti-* β -fluoroamphetamines (\pm)-**89**, (α *S*, β *R*)-**89**,¹⁸ and **90–95** in good yield and as single diastereoisomers (Scheme 4).



In conclusion, the ring-opening hydrofluorination of a range of substituted aryl epoxides upon treatment with 0.33 equiv of BF₃·OEt₂ in CH₂Cl₂ proceeds rapidly at -20 °C to give the corresponding *syn*-fluorohydrins, consistent with a mechanism involving a stereoselective S_N1-type process. The reaction manifold is able to tolerate a range of functionality within the basic aryl epoxide framework, including modestly electron-withdrawing groups on the aromatic ring. The *syn*-fluorohydrin products of these reactions are useful building blocks for further elaboration, as demonstrated by the preparation of a range of β -fluoroamphetamines.

Acknowledgment. We thank Syngenta for a CASE studentship (A.J.C.) and the Oxford Chemical Crystallography Service for the use of their X-ray diffractometers.

Supporting Information Available: Experimental procedures, characterization data, and copies of ¹H and ¹³C NMR spectra. This material is available free of charge via the Internet at http://pubs.acs.org.

OL100862S